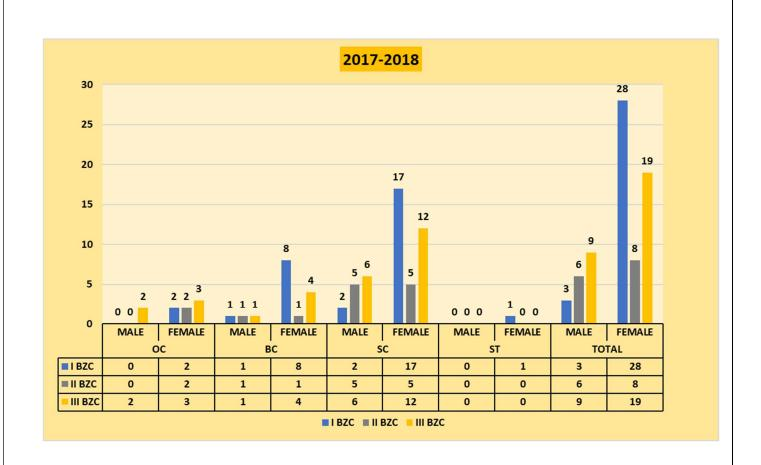
DEPARTMENT OF ZOOLOGY

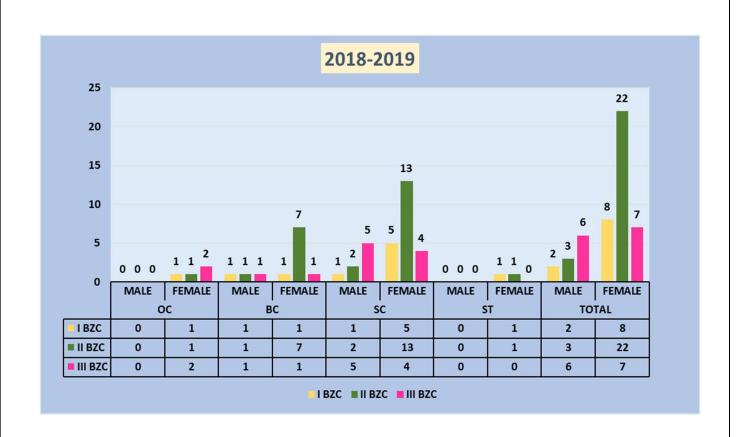
STUDENTS SOCIAL STATUS

	ОС		OC BC		SC		ST		TOTAL		
	MALE	FEMALE	MALE	FEMALE	MALE	FEMALE	MALE	FEMALE	MALE	FEMALE	TOTAL
I BZC	0	2	1	8	2	17	0	1	3	28	31
II BZC	0	2	1	1	5	5	0	0	6	8	14
III BZC	2	3	1	4	6	12	0	0	9	19	28

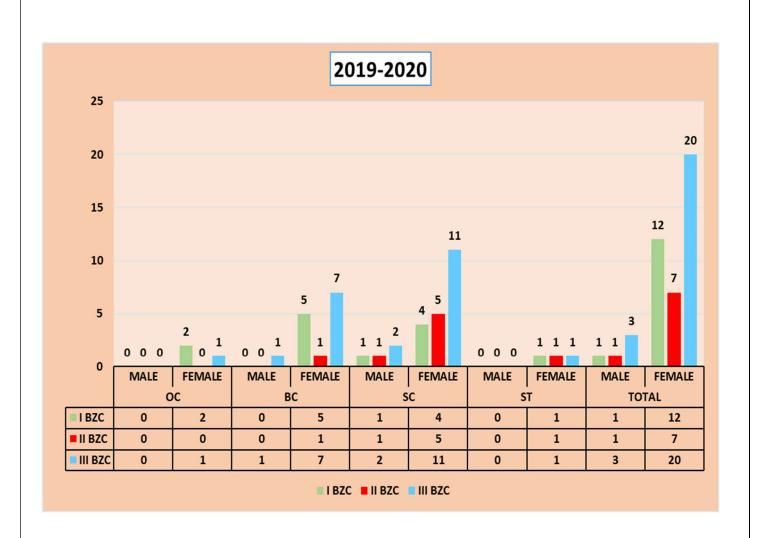


<u>2018-2019</u>

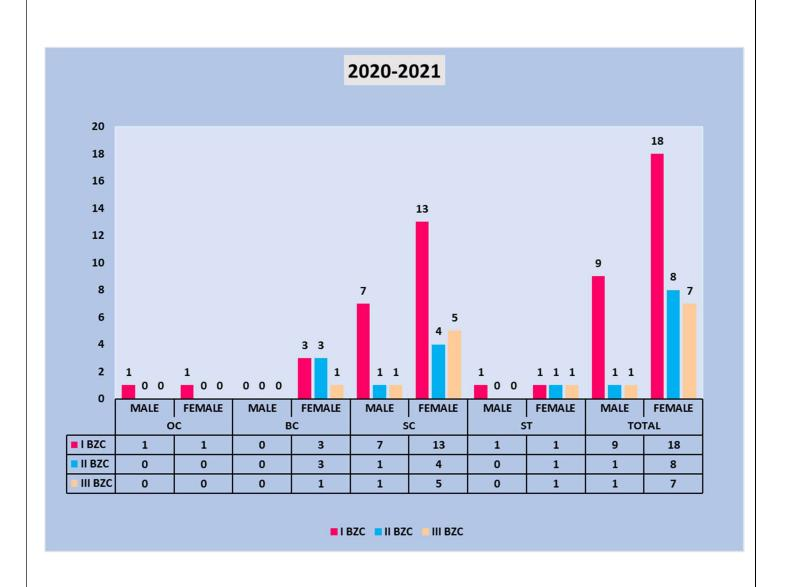
		OC		ВС		SC		ST		TOTAL	
	MALE	FEMALE	TOTAL								
I BZC	0	1	1	1	1	5	0	1	2	8	10
II BZC	0	1	1	7	2	13	0	1	3	22	25
III BZC	0	2	1	1	5	4	0	0	6	7	13



		OC		ВС		SC		ST	TOTAL		
	MALE	FEMALE	MALE	FEMALE	MALE	FEMALE	MALE	FEMALE	MALE	FEMALE	TOTAL
I BZC	0	2	0	5	1	4	0	1	1	12	13
II BZC	0	0	0	1	1	5	0	1	1	7	8
III BZC	0	1	1	7	2	11	0	1	3	20	23



		OC		ВС		SC		ST	TOTAL		
	MALE	FEMALE	MALE	FEMALE	MALE	FEMALE	MALE	FEMALE	MALE	FEMALE	TOTAL
I BZC	1	1	0	3	7	13	1	1	9	18	27
II BZC	0	0	0	3	1	4	0	1	1	8	9
III BZC	0	0	0	1	1	5	0	1	1	7	8



		OC		ВС		SC		ST	TC	DTAL	
	MALE	FEMALE	TOTAL								
I BZC	1	2	1	7	0	9	0	3	2	21	23
II BZC	1	1	0	3	6	11	1	1	8	16	24
III BZC	0	0	0	2	1	4	0	1	1	7	8

